

Financial Results Briefing for Q2/2021

May 13, 2021







This report contains forward-looking statements on business performance based on the judgments, assumptions, and beliefs of management using the information available at the time. Actual results may differ materially due to changes in domestic or overseas economic conditions or changes in internal or external business environments or aspects of uncertainty contained in the forecasts, latent risks or various other factors. In addition, risk and uncertainty factors include unpredictable elements that could arise from future events.

Contents

P.01 Financial Results Overview for Q2

- 02 Financial highlight
- 03 Consolidated P/L
- 04 Consolidated SG&A
- 07 Difference between earning forecast and the actual for Q2
- 08 Revision of earnings forecast of FY2021
- 09 Performance by segment

P.18 Approach in Q3 and beyond

- 19 Basic policy in FY2021
- 20 Cloud drug record service
- 22 Maternal health record book app
- Online medical examination andOnline medication advice
- 29 Enhancing coordination with Medipal Holdings

P.32 Appendix

- 33 Consolidated B/S
- 34 Consolidated P/L
- 35 Consolidated SG&A
- 36 Content Business
- 39 Earning forecast of FY2021

- 40 The list of main healthcare services
- 41 Overview of healthcare services
- 41 Cloud drug record service
- 43 Maternal health record book app



Financial Results Overview for Q2 FY2021

Financial highlight

Q2 Results

- Net sales ¥13,046 million (Up ¥73 million, Up 0.6%, YoY)
- Operating income ¥1,232 million(Down ¥214 million, Down 14.8%, YoY)
- Q2 financial forecast: Net sales up ¥46 million Operating income up ¥132 million

Q2 Achievements and initiatives

- Content business: Brisk security-related app
 - Sustainable growth of original comics content business
- Healthcare business: <u>Extensive introduction for cloud drug record service</u>
 - Brisk "Boshimo" and online consultations

^{*} Figures are compared with intermediate values in the range for convenience.



Consolidated P/L

Net sales: levelled off Operating income: decreased

				(Unit : Mil yen)	_
	FY2020	FY2021	Y	οY	
	Q2	Q2	Amount	Percentage	_
Net sales	12,973	13,046	+73	+0.6%	
Cost of sales (ratio)	3,531 27.2%	3,419 26.2%	(112)	(3.2%)	
Gross profit	9,441	9,627	(185)	+2.0%	
(ratio)	72.8%	73.8%			o (Davisania I avisana)
SG&A	7,995	8,395	+400	+5.0%	(Personnel expense)Increase in subsidiaries
(ratio)	61.6%	64.3%		_	and development
Operating income	1,446	1,232	(214)	(14.8%)	personnel
(ratio)	11.2%	9.4%			
Ordinary income	1,310	840	(469)	(35.8%)	Increase in investment losses by equity method
(ratio)	10.1%	6.4%			1033C3 by equity metriod
Profit attributable to owners of parent	1,246	(1,416)	(2,663)	-	Postponement of posting of deferred income taxes
(ratio)	9.6%	-			



Consolidated SG&A:

Advertising expenses, personnel expenses, subcontract expenses increased

(Unit : Mil yen)

	FY2020	FY2021	YoY		
	Q2	Q2	Amount	Percentage	
SG&A	7,995	8,395	+400	+5.0%	
Advertising expenses	490	711	+220	+44.9%	Promoted sales of security-related apps
Personnel expenses	3,085	3,443	+357	+11.6%	Increase in subsidiaries
Commission fee	1,674	1,574	(99)	(6.0%)	and development personnel
Subcontract expenses	678	887	+208	+30.7%	
Depreciation	757	584	(172)	(22.8%)	
Other	1,308	1,193	(114)	(8.7%)	



(Reference) Main breakdown of non-operating expenses Increase in investment losses by equity method

(Unit: Mil yen)

	FY2020 Q2	FY2021 Q2	YOY
Non-operating expenses	169	483	+314
(Main breakdown)			
Investment losses by equity method	154	404	+250
Interest expenses	0	3	+3
Foreign exchange losses	9	-	(9)
Other	5	75	+69



(Reference) Income tax-related settlement of gains on sale of shares in Solamichi System

Non-consolidated Financial statements

Contributing to increase of ¥3,967 million in profit

Transfer of Shares profit: ¥5,667 million

Income Taxes: ¥1,700 million

Consolidated Financial statements

Contributing to decrease of ¥1,700 million in profit

Transfer of Shares profit: ¥0 million

(Elimination of consolidation)

Income Taxes: ¥1,700 million

(Deferred income taxes will not be posted)

Based on current accounting standards, posting of deferred income taxes (-¥1,700 million) was postponed, resulting in a decrease of ¥1,700 million in consolidated profit.



Difference between earnings forecast and the actual for Q2

Ordinary income: Increase in investment losses by equity method Profit: Postponement of posting of deferred income taxes (These had no effect on cash flows)

(Unit : Mil yen)

	FY2021	Q2	Difference
	The latest earnings forecast	Actual	Amount
Net sales	13,000	13,046	+46
Operating income	1,100	1,232	+132
Ordinary income	1,100	840	(259)
Profit (loss) attributable to owners of parent	750	(1,416)	(2,166)

^{*}For performance forecast figures for the fiscal year ending September 30, 2021, intermediate values in the range are shown for convenience.



Revision of earnings forecast of FY2021

Only ordinary income and profit were adjusted downward

(Unit: Mil yen)

	FY2021	L	Difference
	The latest earnings forecast	Forecast	Amount
Net sales	26,000	26,000	-
Operating income	2,300	2,300	-
Ordinary income	2,300	1,800	(500)
Profit (loss) attributable to owners of parent	1,500	(800)	(2,300)

^{*}For performance forecast figures for the fiscal year ending September 30, 2021, compared with intermediate values in the range for convenience.

Performance by segment

Content Business

BtoC/BtoB

Content distribution service







Other Business

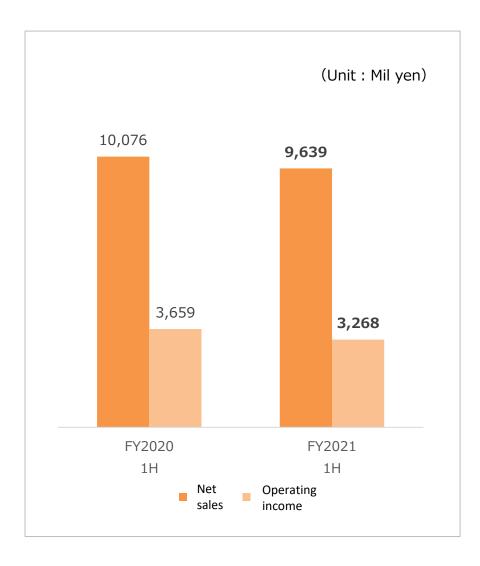
BtoB

Fintech service AI service Solution service





Content business: Net sales and operating income



Decreased sales and profit

- Net sales
 - : The number of paying subscribers decreased
 - + : The effect of accepting the transfer of "musico" Original comics are growing
- Operating income
 - : The number of paying subscribers decreased Increase in advertising expenses (For security-related apps)

Content business: The number of paying subscribers

Total paying subscribers 4.38 million subscribers

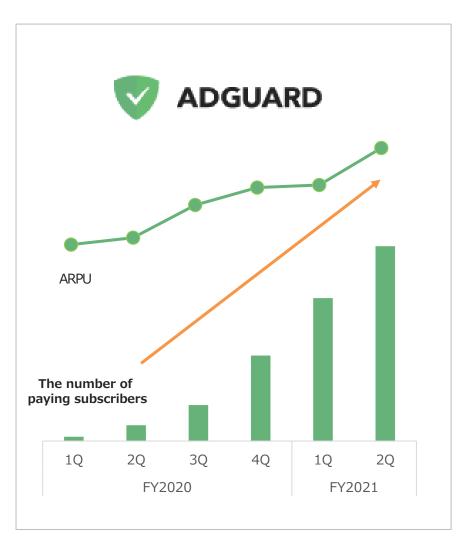


Degree of decrease is being reduced

Brisk Security-related apps

^{*} The number of paying subscribers are including healthcare business 'Luna-luna and 'Caradamedica' whose business model are monthly paid business above.

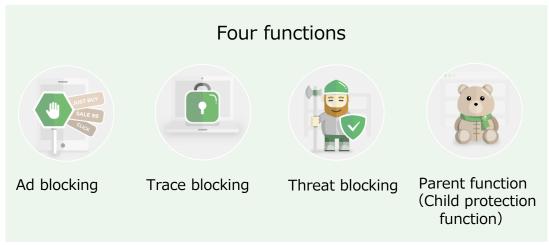
Content business: Security-related app



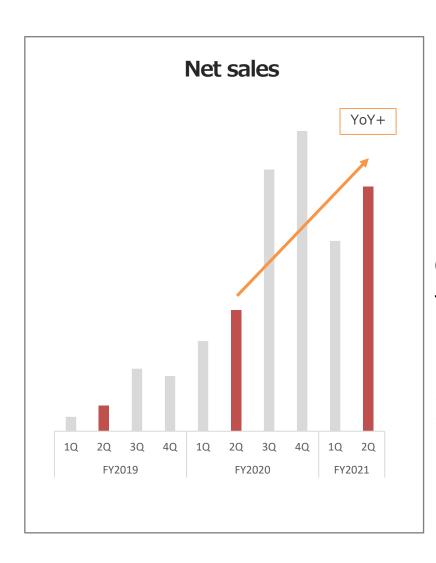
Strong needs

Security-related apps are growing

The number of paying subscribers and APRU Expansinon trend



Content business: Original comics content business



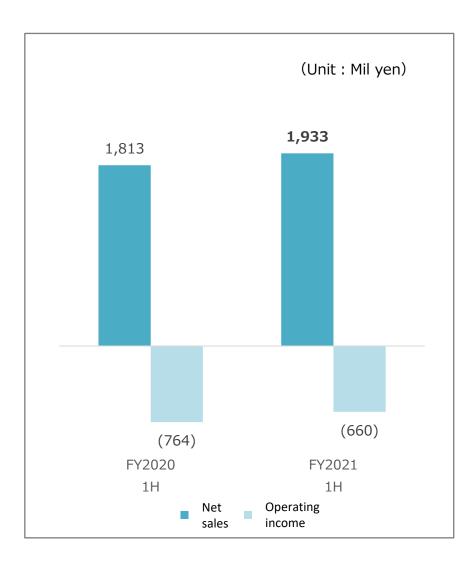
Continuously growing

Overcame a reactive decrease from the major hit during the previous fiscal period (short term)

Increase in comic titles introduced



Healthcare business: Net sales and operating income

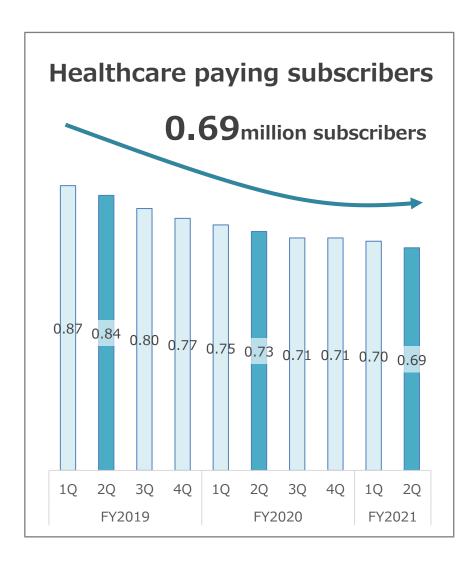


Net sales expansion

Strong needs

Contribution to sales expanded for the initial introduction of cloud drug record service.

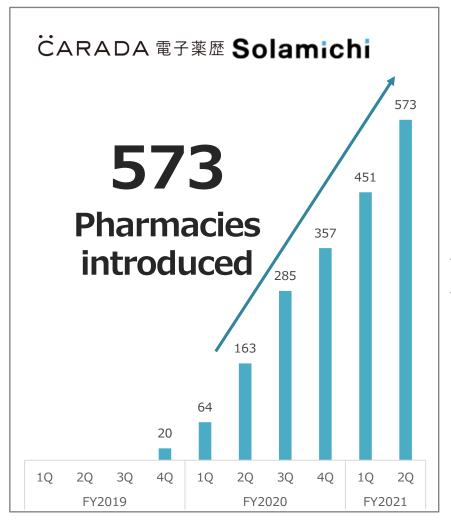
Healthcare business: The number of paying subscribers



Flat

(LunaLuna, CARADA medica)

Healthcare business: Cloud drug record service



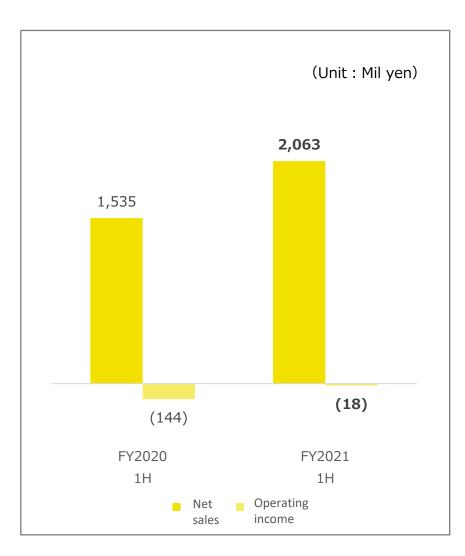
Strong needs

Extensive introduction

- Up 122 from the previous quarter
- Actively promoting online sales activities



Other business(System development, AI business): Net sales and operating income



Expansion of AI and solutions businesses



Approach in Q3 and beyond



Basic policy in FY2021

1. Healthcare business

- Further increase in the number of stores introducing the Cloud drug record service
- Pushed ahead with conversion of Boshimo app to a platform
- Maintenance of the number of paying subscribers

2. Content business

- Original comics content business expansion
- Maintenance of the number of paying subscribers (Expansion of security-related apps)

Linking medical institutions and patients

CARADA 電子薬歴 Solamichi



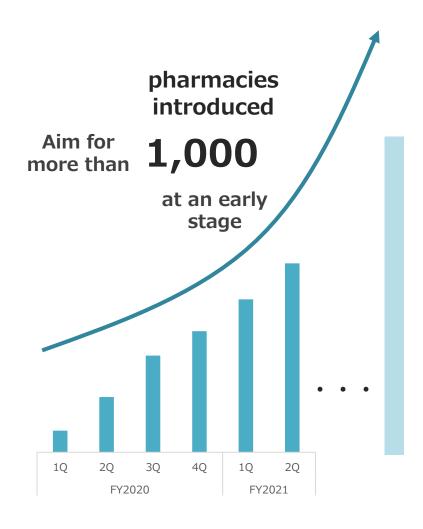
What is 'medication history'?

Patient's drug prescription records

Pharmacists at pharmacies dispense drugs based on doctor's prescriptions. After the drugs are administered, they monitor the effects and possible adverse effects through direct interaction with patients to prepare a drug administration history for each patient.

Cloud drug record service

CARADA 電子薬歴 Solamichi



Further increase in the number of pharmacies introducing the service

- Collaboration with Medipal Holdings
 Corporation, a major prescription
 pharmaceutical wholesaler
- Commenced partnership with <u>Mitsubishi Electric IT Solutions</u>, etc.

Maternal health record book app "Boshimo"

Connect parenting households and local governments

Maternal health record book app + Childcare DX services

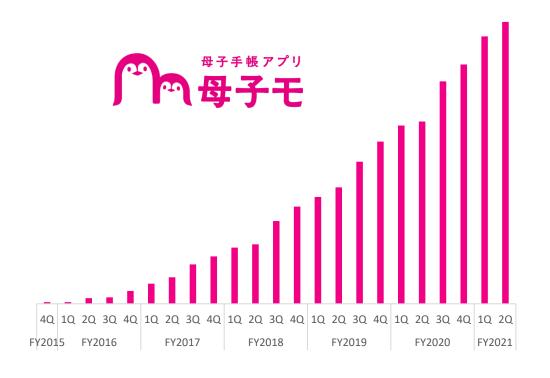




Maternal health record book app "Boshimo"

Share top, increasing recognition among the local governments across the country,

and pushed ahead with conversion of Boshimo app to a platform



351 Local governments introduced

As of March, 2021

Introduced by more than 20% of the local governments

23

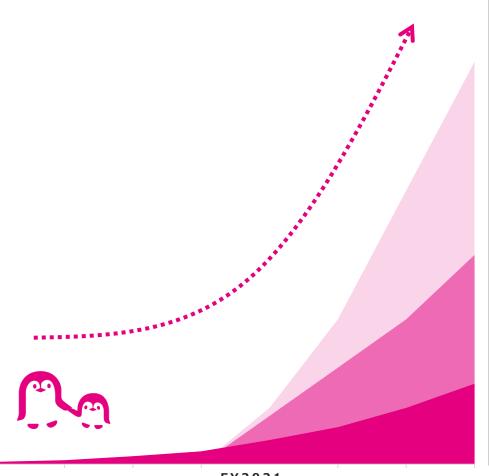
^{*} The calculation is based on the assumption that there exist 1,741 local governments in Japan, according to the website of the Japan Agency for Local Authority Information Systems.

Copyrights (c) 2021 MTI Ltd, All Right Reserved



"Boshimo" app to a platform

Expanded and enhanced childcare DX services



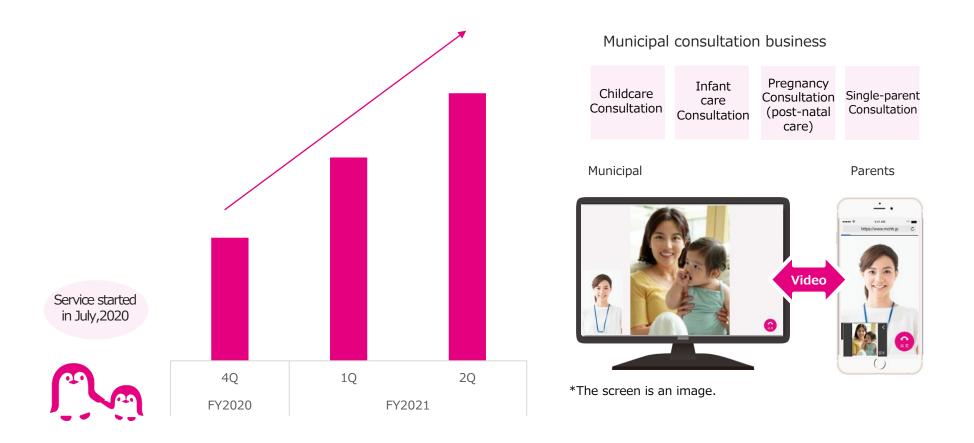
Childcare DX services ("Boshimo" platform) Childhood immunization, visits to all households Phase with infants, and infant health checks 2 contracts Online consultation Phase Over 50 contracts "Boshimo" app Phase Over 400 contracts

FY2021



"Boshimo" app + Childcare DX services 1: Online consultation

Successfully secured over 50 contracts for online consultations

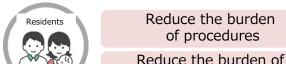


"Boshimo" app + Childcare DX services2: Childhood immunization etc.

Received orders for childhood immunization, visits to all households with infants, and infant health checks

Development of services that cater to issues and needs of community residents, municipal, and immunization facilities relating to procedures for childhood immunization

Issues and needs



Immunization

facilities

Increase operational efficiency and sophistication

document management

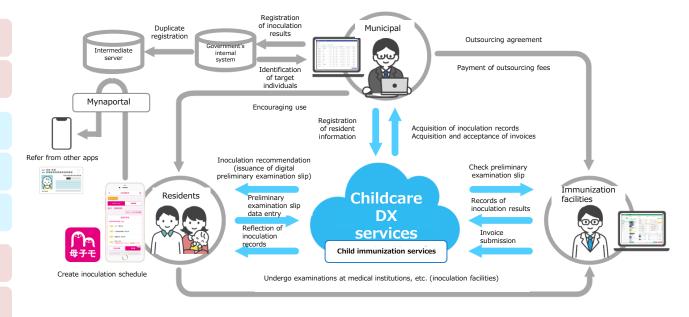
Reduce data management costs

Reduced printing and mailing costs

Increase operational efficiency and sophistication

Reduce data management costs

Solution (Childcare DX, overview of child immunization services)



Linking medical institutions and patients

Online medical examination and Online medication advice





Online medical examination and online medication advice

Paid services started in February

ごARADA オンライン診療

(CARADA Online medical examination)



- Collaboration with Medipal Holdings
 Corporation, a major prescription
 pharmaceutical wholesaler
- Focusing efforts on encouraging the use


Enhancing coordination with Medipal Holdings 1

Additional investment in CARADAmedica by Medipal Holdings

(Increase in capital allocated to acquisition of shares in Solamichi System)

March, 2021

¥4 billion investment



CARADA medica

Online medical examination and Online medication advice ¥2.1 billion investment





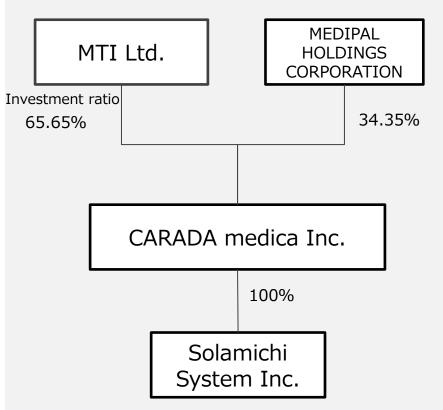


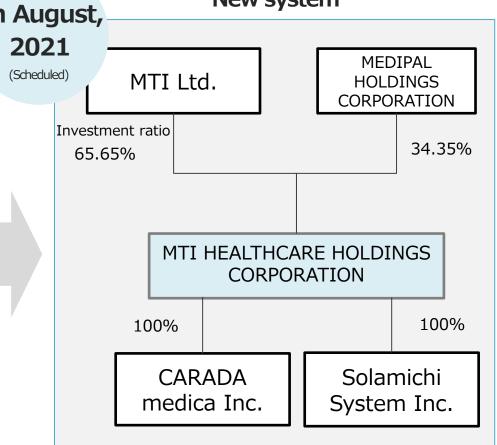


Enhancing coordination with Medipal Holdings 2

Establishing an intermediary holding company through

transfer of shares in consolidated subsidiaries (Policy is to gradually consolidate partner businesses) Now New system In August, 2021







⟨Contact us⟩
Investor Relations Office
e-mail: ir@mti.co.jp
https://www.mti.co.jp/eng/

This report contains forward-looking statements on business performance based on the judgments, assumptions, and beliefs of management using the information available at the time. Actual results may differ materially due to changes in domestic or overseas economic conditions or changes in internal or external business environments or aspects of uncertainty contained in the forecasts, latent risks or various other factors. In addition, risk and uncertainty factors include unpredictable elements that could arise from future events.

Appendix

MTI Ltd.

Consolidated B/S

(Unit: Mil yen)

						(01	I'lli yCii/
	FY2020	FY2021-Q2	Change		FY2020	FY2021-Q2	Change
Current assets	19,743	21,738	+1,994	Current liabilities	4,766	,	1
Cash and deposit	13,354	15,811	+2,457	Accounts payable-trade Current portion of long-term borrowings	1,101 451	1,085 451	(16) -
Notes and accounts receivable-trade	4,840	4,619	(220)	Account payable-other	1,333	1,103	(229)
Other	1,585	1,340	(244)	Income taxes payable	701	2,490	+1,789
Allowance for doubtful accounts	(36)	(34)	+2	Allowance for coin usage	110	116	+5
Non-current assets	10,803	10,901	+97	Other Non-current liabilities	1,067 4,270	1,303 4,110	
Property, plant and equipment	193	221	+28	Long-term borrowings	2,881	2,655	(225)
Intangible fixed assets Software	3,764 1,281	3,669 1,495	(94) +213	Retirement benefit liability Other	1,381 6	1,447 7	+65 +0
Goodwill	692	, 590	(101)	Total liabilities	9,036	10,662	+1,625
Customer-related assets	1,755	1,544	(210)	Shareholders' equity	19,112	17,401	(1,711)
Investments and other assets	6,845	7,009	+163	Capital stock	5,138	5,180	+42
Investment securities	4,536	4,687	+151	Capital surplus	6,551	6,643	+92
Leasehold and guarantee deposits	493	475	(18)	Retained earning	10,707	8,851	(1,855)
Deferred tax assets	1,766	1,777	+10	Treasury shares	(3,283)	(3,273)	+9
				Accumulated other comprehensive income	54	469	+414
				Subscription rights to shares	345	215	(129)
				Non-controlling interests	1,998		,
				Total net assets	21,510	21,977	+466
Total assets	30,547	32,639	+2,092	Total liabilities and net assets	30,547	32,639	+2,092



Trends in consolidated P/L

(Unit : Mil yen)

		FY2	2019		FY2	020			FY	2021
	Q1	Q2	Q3	Q4	Q1	Q2	Q3	Q4	Q1	Q2
Net sales	6,862	7,070	6,495	6,684	6,118	6,855	6,519	6,589	6,304	6,742
Cost of sales	1,632	1,883	1,652	1,989	1,627	1,904	1,783	1,814	1,593	1,826
Gross profit	5,229	5,186	4,843	4,695	4,490	4,951	4,735	4,774	4,711	4,916
(Ratio)	76.2%	73.4%	74.6%	70.2%	73.4%	72.2%	72.6%	72.5%	74.7%	72.9%
SG&A	4,400	4,380	4,213	4,001	3,904	4,090	4,164	4,284	4,157	4,237
Operating income	829	806	629	694	586	860	570	489	553	678
(ratio)	12.1%	11.4%	9.7%	10.4%	9.6%	12.6%	8.8%	7.4%	8.8%	10.1%
Ordinary income	868	709	1,373	183	404	905	651	121	495	345
(Ratio)	12.7%	10.0%	21.1%	2.7%	6.6%	13.2%	10.0%	1.8%	7.9%	5.1%
Profit attributable to owners of parent	543	317	1,285	(638)	231	1,014	534	(1,273)	220	(1,637)
(Ratio)	7.9%	4.5%	19.8%	_	3.8%	14.8%	8.2%	_	3.5%	-

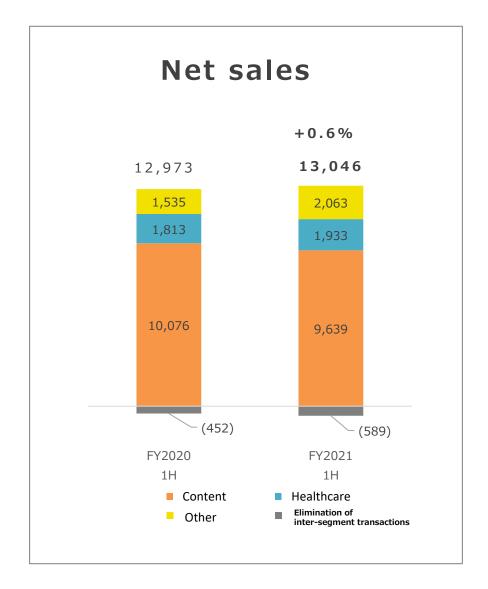


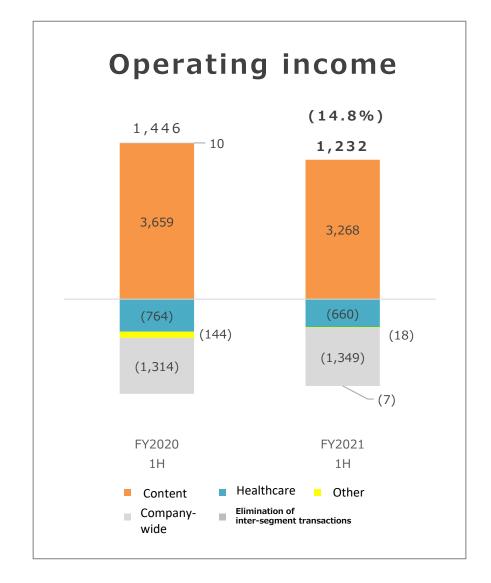
Trends in consolidated SG&A

(Unit: Mil yen)

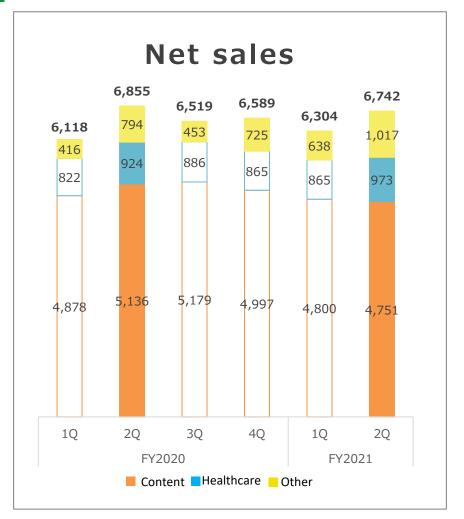
		FY2	2019		FY2020				FY2	2021
	Q1	Q2	Q3	Q4	Q1	Q2	Q3	Q4	Q1	Q2
SG&A	4,400	4,380	4,213	4,001	3,904	4,090	4,164	4,284	4,157	4,237
Advertising expense	722	763	504	414	248	241	362	320	337	373
Personnel expenses	1,550	1,516	1,584	1,496	1,537	1,548	1,618	1,691	1,743	1,700
Commission fee	880	844	869	805	829	844	853	815	789	785
Subcontract expenses	216	248	274	328	305	372	342	406	441	445
Depreciation	343	332	326	323	307	450	425	437	272	312
Other	687	673	654	632	675	632	562	613	573	620

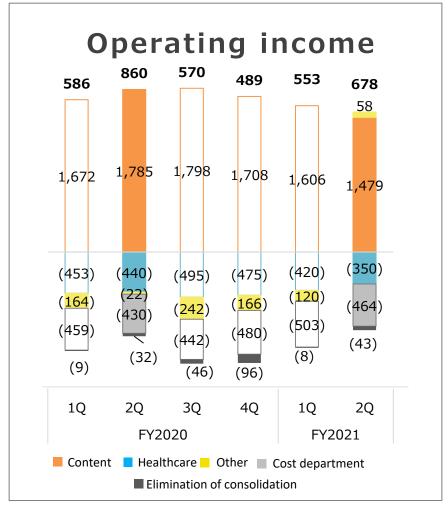
Performance by segment





(Reference)Performance by B/U





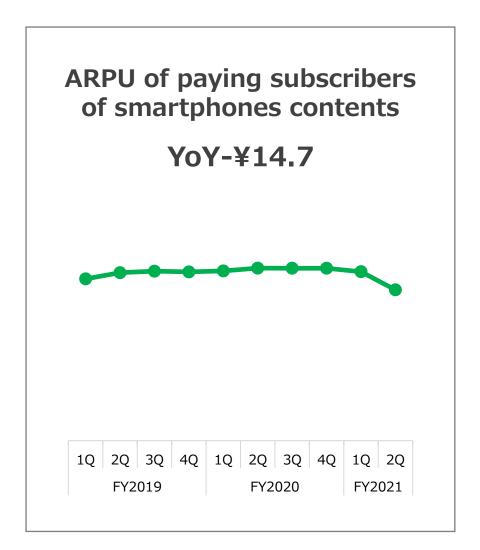
^{*} From FY2021 (under review) onwards, performance by segment are disclosed. Performance by business unit, which has been voluntarily disclosed, is calculated in a method that is different from that for performance by segment in the following points.

Net sales: Sales to outsiders after adjustment for elimination of inter-unit transactions

Operating income: Standards for allocation of costs to each unit and method of calculation for elimination of inter-unit transactions

The number of paying subscribers





^{*} The number of paying subscribers are including healthcare business 'Luna-luna and 'Caradamedica' whose business model are monthly paid business above.

Earnings forecast for FY2021

(Unit : Mil yen)

	FY2	2020 (Actua	al)	FY2021 (Forecast)			YoY	
	Full year	` H1	, H2	Full year (Forecast)	H1 (Actual)	, H2 (Forecast)	Amount	Ratio Full year
Net sales	26,082	12,946	13,135	26,000	13,046	12,953	(82)	(0.3%)
Cost of sales	7,130	3,531	3,598	6,800	3,419	3,380	(330)	(4.6%)
Gross profit	18,951	9,414	9,536	19,200	9,627	9,572	+248	+1.3%
SG&A	16,444	7,968	8,476	16,900	8,395	8,504	+455	+2.8%
Operating income	2,507	1,446	1,060	2,300	1,232	1,067	(207)	(8.3%)
(Ratio)	9.6%	11.2%	8.1%	8.8%	10.1%	8.2%		
Ordinary income	2,082	1,310	772	1,800	840	959	(282)	(13.6%)
(Ratio)	8.0%	10.1%	5.9%	8.8%	5.1%	7.4%		
Profit attributable to owners of parent	506	1,246	(739)	(800)	(1,416)	616	(1,306)	-
(Ratio)	1.9%	9.6%	(5.6%)	-	-	4.8%		

^{**}For convenience, the middle points in the range of financial forecasts are shown for the fiscal year ending September 30, 2021.

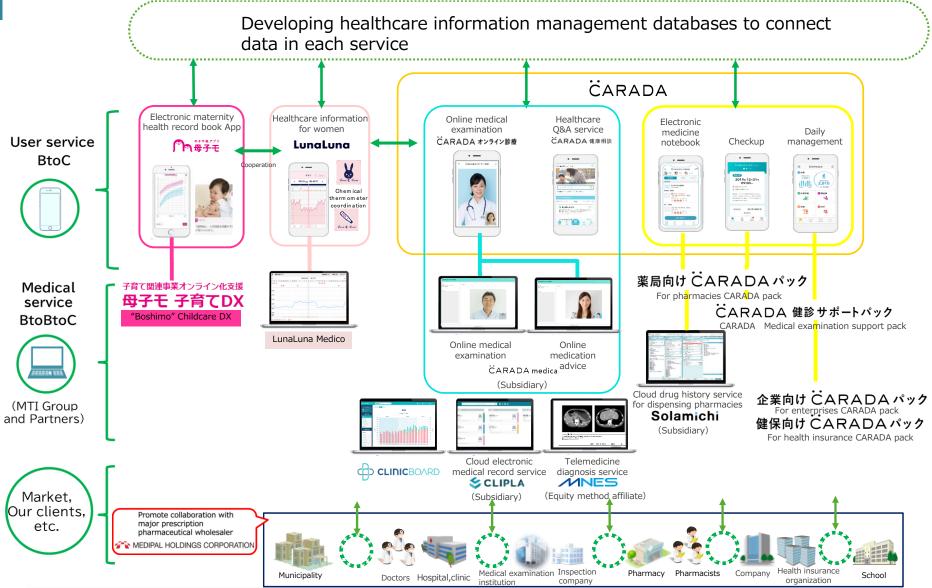
The list of main healthcare services

Figures are the actual as of end of March 2021.

		rigures are the actual as of end of March 2021.
Name of service	Service of function	Business model
母子モ 母子モ	Maternal and Child Health Handbook service app. Vaccine scheduling function, parenting curve and information provided by local governments.	BtoBtoC.The app is provided at no additional charge for those of childbearing age including mothers. Collects monthly usage fees from contracted local governments nationwide. The service has been adopted by 351 of 1,741 local governments nationwide.
LunaLuna	Healthcare info service for women. Forecasting menstrual day & ovulation day.	BtoC.Over 16 million DL cumulative. Three hundred yen fee or higher for fertility mode and other modes.
'Luna luna medico'	LunaLuna linkage function for gynecologists. Daily health information for female patients is shown on hospital computers. The service is for fertility treatment.	BtoBtoC.The service is currently provided at no additional charge. The service has been adopted by 1,000 gynecologists(April). (Patients are LunaLuna users [free/additional charge])
LunaLuna online medical examination	Complete online service provided in a single system, from making reservations for gynecological examinations to delivery of drugs from pharmacies	BtoBtoC. The service charged from February 2021.
CARADA 健康相談	Q&A service for doctors and people engaged in medical services. Helps eliminate daily health concerns.	BtoC.¥400/month
(CARADA Health consultation) CARADA オンライン診療 (CARADA Online medical examination)	the system offers full features that are necessary for online medical examination, from reservations to delivery of drugs and prescriptions .	BtoBtoC.Contracts with clinics and pharmacies. The service charged from February 2021.
CARADA	Service for medical examination institutions. Results of health checkups, including previous records, are sent to relevant smartphones as a graphic. The service, which enhances users' convenience, contributes to increasing the rate of checkups at health examination institutions.	BtoBtoC. Collects monthly usage fees from health examination institutions.
CARADA 電子薬歴 Solamichi (CARADA Cloud drug history service)	Cloud drug administration record service for pharmacies The drug administration record navigation function is highly rated. Links with the CARADA medical history notebook app.	BtoB. Initial cost for introduction + monthly usage fee 573 orders have been received. Full-scale deliveries started in December 2019.



Healthcare business: Overview of Healthcare services



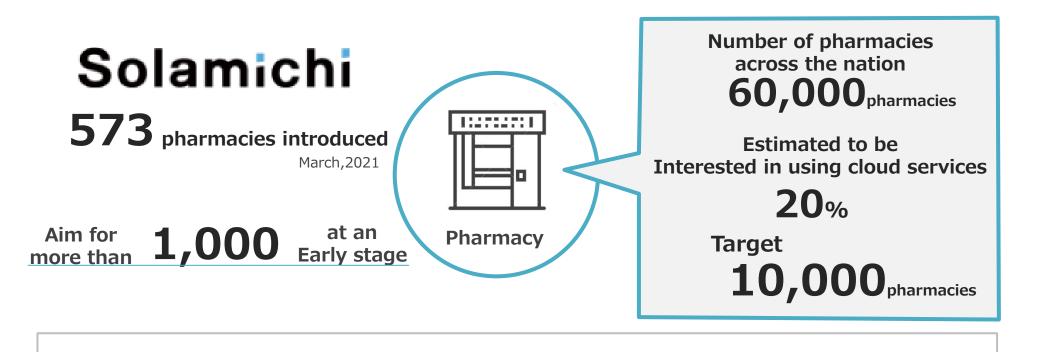
^{*}Some images are under development and may differ from the actual ones.

^{*}The services provided by the Group include some services that provide support for medical sites, but do not perform medical activities.

Copyrights (c) 2021 MTI Ltd. All Right Reserved

Cloud drug record service

Market development with cloud technologies



revenue scheme

Spot type

Initial cost for introduction

Stock type

Monthly charge for system usage

Maternal health record book app "Boshimo"

"Boshimo" is a parenting support app that provides seamless support from pregnancy, childbirth and childcare. Pregnancy · Birth **Parenting** Weight graph during Infant health Height and weight Pregnancy health records Growth records Vaccination management pregnancy checkup records graphs 妊婦健診 予防接種管理 ○ そうた ○ そうた つかまり立ち① 2019/05/25 (31週) 1歳6か月児健康診査編集 57.8kg 妊婦健診の記録 入力 乳児母体発育曲線 ① ① 使い方 🏠 詳細条件設定 診察日 必須 2018/02/10 2020/04/15 次回の予定 施設名または担当者名 一角子モ つちや産婦人科 **WMED** 2019年09月12日(木) あなたへのお知らせがあります 2> はる 子宮底長 ラ小紋点は自動で表示されます 今までハイハイだけだったのに急にできるよ そうた うに!すっごく踏ん張ってる 予定を変更 0歳7か月24日 77.3 出産時の情報 生まれてから239日 あなたへのお役立ちアドバイス NEW ママからもらった免疫が切れる頃なので、発熱などの赤 Childcare support ちゃんの体調には、注意して。夜間や休日の… Local childcare events Schedule management Notice **Questionnaire** facility search ○○○の子育で情報 パパ☆ママ準備スクール: 尾道地区 ← カレンダー 予防接種管理 身体発育曲線 『子育て世代包括支援センター』にご 2020年 2月 子育で支援アプリ満足度調査 お知らせ おおお 日本日 日本日 日本日 日本日 日本日 日本日 乳幼児健診 できたよ記念日 『子育て世代包括支援センター』にご相談 😬 はじめてを記録しよう! 🦥 リスト表示 風疹が流行しています。予防接種を受け 自分でお座りできた ましょう 非辞芸のアプリのポスター 航空写真 離乳食教室を開催しました センター内に開設しています。お気軽にご相談ください 中国運輸局広島連 80064-%^ 8 友人・知人からの口コミ おぐら小児科 妊娠・出産・子育でに関する様々な細数に応じます。 関係もでは、/UKスママが構入タールを行っています。 お気軽にご参加ください。 地域ニュース あなたはアプリをどれくらいの頻度で利用して 妊娠中だんなことに気を付けて過ごしたらいいのかしら? いますか ●700 出産の延進、呼吸法、発展について、 ボタ(☆ちゃんのお原温) 天管 パパ・家族の協力について、パパの短線体験 O (Z)(E)EP 赤ちゃんが抱っこしてもおむつを替えても図書止まないけど、 ▶ 2019#03月15E → 通に2~3回 青少年教室(小中学生対象) 荷気は足りてる?ミルクの葉はどのくらい? 対象官 選に1回 ▶ 2019⊞03月15⊟ 2週間に1回 子どもをあずけたいんだけど など 四 青少年教室(中高生対象)



⟨Contact us⟩
Investor Relations Office
e-mail: ir@mti.co.jp
https://www.mti.co.jp/eng/

This report contains forward-looking statements on business performance based on the judgments, assumptions, and beliefs of management using the information available at the time. Actual results may differ materially due to changes in domestic or overseas economic conditions or changes in internal or external business environments or aspects of uncertainty contained in the forecasts, latent risks or various other factors. In addition, risk and uncertainty factors include unpredictable elements that could arise from future events.