

Financial Results Briefing for Q3/2021

August 10, 2021



This report contains forward-looking statements on business performance based on the judgments, assumptions, and beliefs of management using the information available at the time. Actual results may differ materially due to changes in domestic or overseas economic conditions or changes in internal or external business environments or aspects of uncertainty contained in the forecasts, latent risks or various other factors. In addition, risk and uncertainty factors include unpredictable elements that could arise from future events.

Contents

P.01 Financial Results Overview for Q3

- 02 Financial highlight
- 03 Consolidated P/L
- 04 Consolidated SG&A
- 05 Progress of full-year earnings forecast
- 06 Performance by segment

P.15 Measures to be adopted

- 16 Basic policy in FY2021
- 17 Cloud drug record service
- 19 Maternal health record book app

P.25 Topics

- 26 Topics^①
- 27 Topics⁽²⁾

P.29 Appendix

- 31 Consolidated B/S
- 32 Consolidated P/L
- 33 Consolidated SG&A
- 34 Content Business
- 35 Full-year earnings forecast

- 36 The list of main healthcare services
- 37 Overview of healthcare services
- 38 Cloud drug record service
- 39 Maternal health record book app
- 40 Online medical examination and Online medication advice

Financial Results Overview for Q3 FY2021

Financial highlight

Q3 Results

2

- Net sales: ¥19,504 million (Up ¥11 million, Up 0.1%, YoY)
- Operating income: ¥1,796 million (Down ¥221 million, Down 11.0%, YoY)
- Progress of full-year earnings forecast: Net sales 75.0%
 Operating income 78.1%

 $\ensuremath{^*}$ Figures are compared with intermediate values in the range for convenience.

Q3 Achievements and initiatives

- Content business:
 Brisk security-related app
 Sales of the original comics of
 - Sales of the original comics content business hit a record high
- Healthcare business:
 <u>Extensive introduction for cloud drug record service</u>
 - Brisk "Boshimo" and online consultations

Consolidated P/L

Net sales: levelled off Operating income: decreased

				(Unit : Mil yen)	
	FY2020	FY2021	Ye	Yc	
	Q3	Q3	Amount	Percentage	
Net sales	19,492	19,504	+11	+0.1%	
Cost of sales (ratio)	5,315 27.3%	5,147 26.4%	(167)	(3.2%)	
Gross profit	14,177	14,356	+179	+1.3%	
(ratio)	72.7%	73.6%			• (Personnel expense)
SG&A	12,159	12,560	+400	+3.3%	Increase in subsidiaries
(ratio)	62.4%	64.4%	L		and development
Operating income	2,017	1,796	(221)	(11.0%)	personnel
(ratio)	10.4%	9.2%			
Ordinary income	1,961	1,269	(691)	(35.3%)	Increase in investment losses by equity method
(ratio)	10.1%	6.5%	L		
Profit attributable to owners of parent	1,780	(1,094)	(2,875)	-	 Postponement of posting of deferred income taxes
(ratio)	9.2%	-			

Consolidated SG&A :

Advertising expenses, personnel expenses, subcontract expenses increased

(Unit : Mil yen)

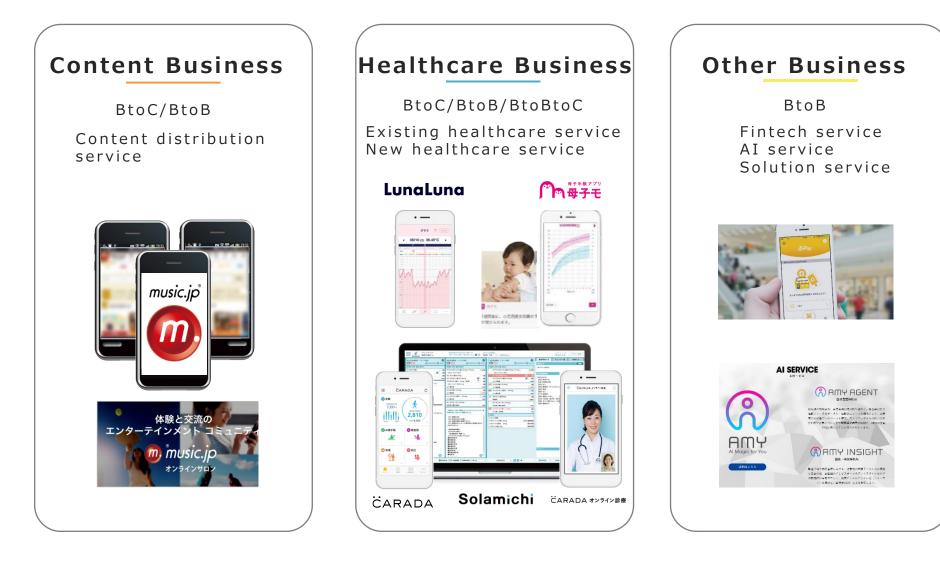
	FY2020	FY2021	Yc	νY	
	Q3	Q3	Amount	Percentage	
SG&A	12,159	12,560	+400	+3.3%	
Advertising expenses	853	1,104	+250	+29.4%	Promoted sales of security-related apps
Personnel expenses	4,704	5,251	+547	+11.6%	Increase in subsidiaries
Commission fee	2,527	2,351	(176)	(7.0%)	and development personnel
Subcontract expenses	1,020	1,340	+319	31.3%	
Depreciation	1,182	846	(336)	(28.5%)	
Other	1,870	1,666	(203)	(10.9%)	

Progress of full-year earnings forecast

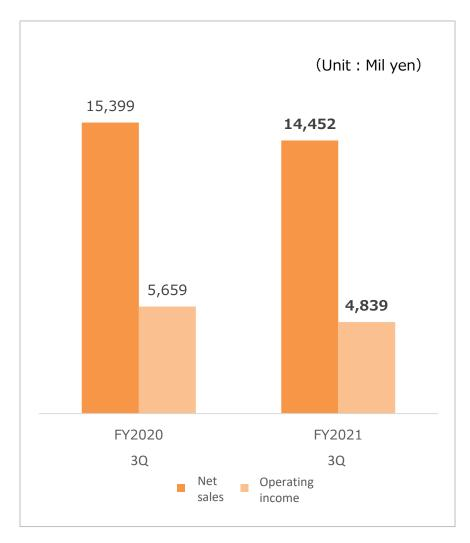
Net sales and operating income remained steady

			(Unit : Mil yen)
	FY2021	FY2021 3Q	Progress
	Forecast	Cumulative total	rate
Net sales	26,000	19,504	75.0 %
Operating income	2,300	1,796	78.1 %
Ordinary income	1,800	1,269	70.5 %
Profit attributable to owners of parent	(800)	(1,094)	_

Performance by segment



Content business: Net sales and operating income



Decreased sales and profit

- Net sales
 - : The number of paying subscribers decreased
 - + : Original comics are growing
- Operating income
 - The number of paying subscribers decreased Increase in advertising expenses (For security-related apps)

Content business: The number of paying subscribers

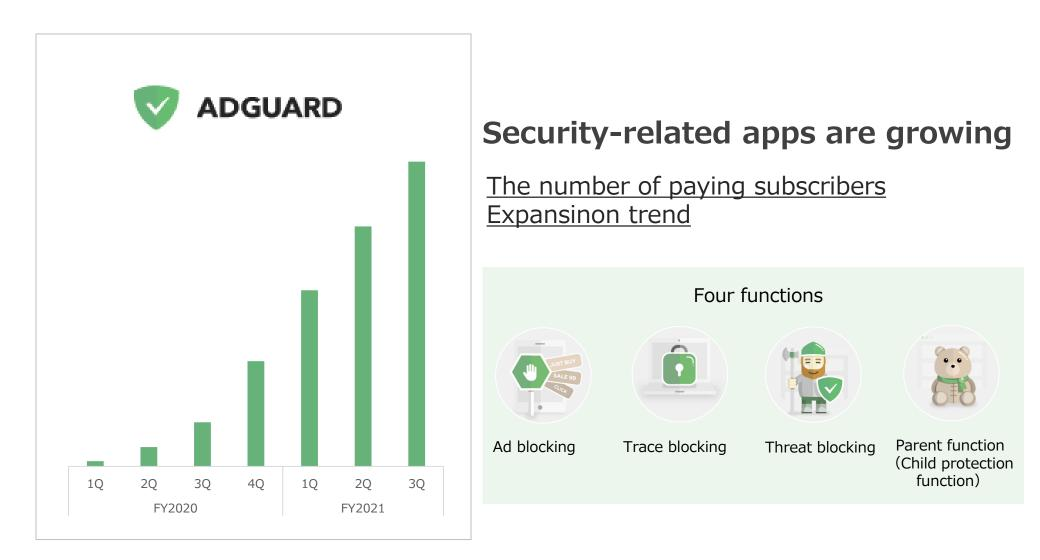


Degree of decrease is being reduced

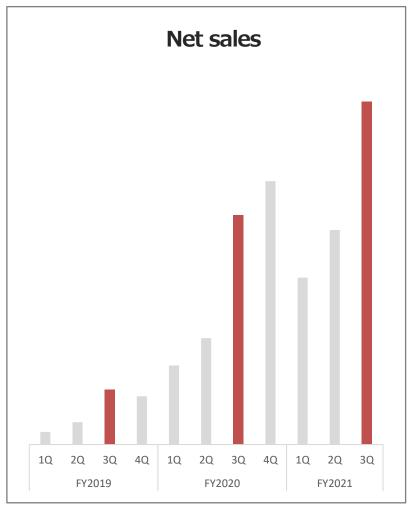
Brisk Security-related apps

* The number of paying subscribers are including healthcare business 'Luna-luna and 'Caradamedica' whose business model are monthly paid business above.

Content business: Security-related app



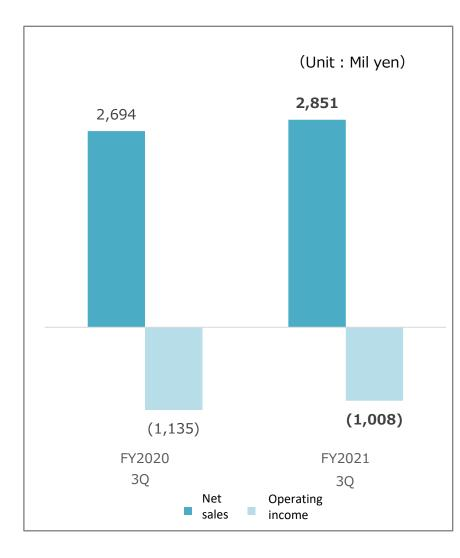
Content business: Original comics content business



Sales hit a record high

Increase in comic titles introduced The serialization of hit titles contributed

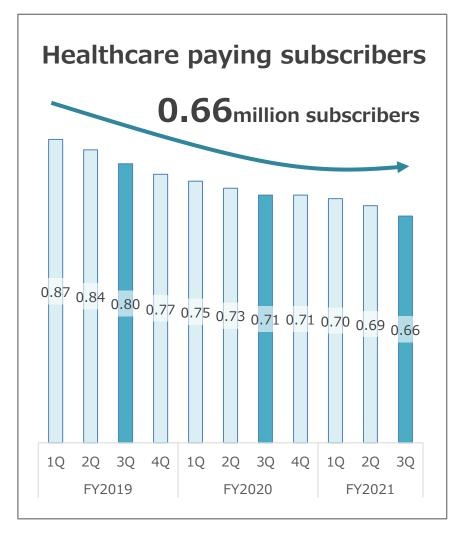
Healthcare business: Net sales and operating income



Net sales expansion

 <u>Contribution to sales expanded for</u> <u>the initial introduction of cloud</u> <u>drug record service.</u>

Healthcare business: The number of paying subscribers

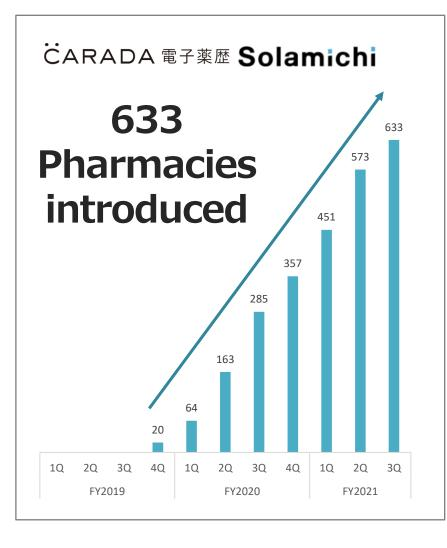


Remain unchanged

(LunaLuna, CARADA medica)



Healthcare business: Cloud drug record service



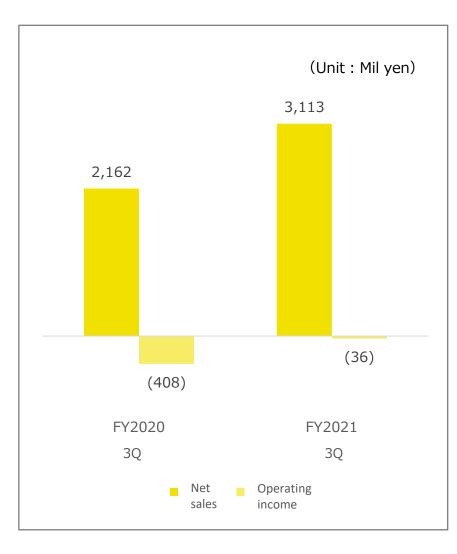
Extensive introduction

- QoQ +60
- $\boldsymbol{\cdot}$ A reaction to the surge in the number

of services introduced in 2Q

(IT introduction subsidies)

Other business(System development, AI business): Net sales and operating income



Expansion of AI and solutions businesses (DX support services for large companies performed well)

MTI Ltd.

Measures to be adopted


Basic policy in FY2021

1. Healthcare business

- Further increase in the number of stores introducing the Cloud drug record service
- Pushed ahead with conversion of Boshimo app to a platform
- Maintenance of the number of paying subscribers

2. Content business

- \cdot Original comics content business expansion
- Maintenance of the number of paying subscribers (Expansion of security-related apps)



Cloud drug record service

Linking medical institutions and patients Cloud drug record service

CARADA 電子薬歴 Solamichi



What is 'medication history'?

Patient's drug prescription records

Pharmacists at pharmacies dispense drugs based on doctor's prescriptions. After the drugs are administered, they monitor the effects and possible adverse effects through direct interaction with patients to prepare a drug administration history for each patient.

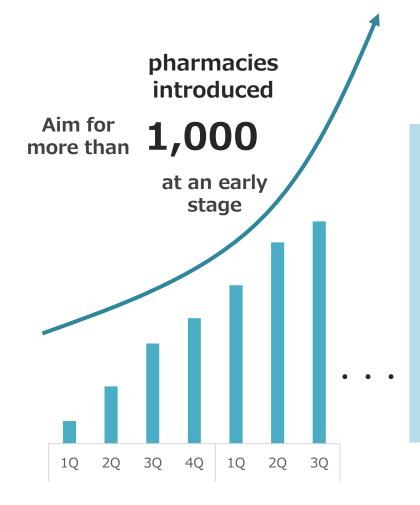
MTI Ltd.

Solamichi

System

Cloud drug record service

CARADA 電子薬歴 Solamichi



Further increase in the number of pharmacies introducing the service

MTI Ltd

Solamichi

System

- Collaboration with large system companies that provide services to pharmacies
 - Commenced partnership with Mitsubishi Electric IT Solutions Corporation, starting in April.
 - Commenced partnership with FUJIFILM Healthcare Systems Corporation, starting in July.

Maternal health record book app + Childcare DX services

Connect parenting households and local governments

Maternal health record book app + Childcare DX services



Maternal health record book app + Childcare DX services

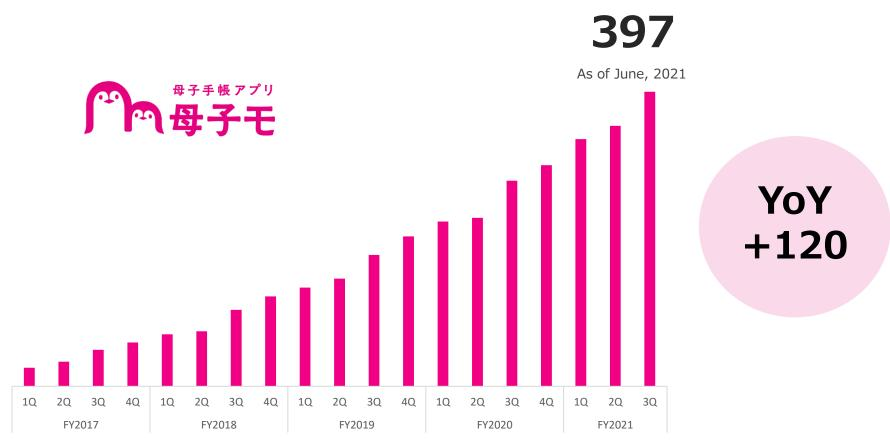
Development of the platform business starting with the maternal health record book app "Boshimo"

Phase 1 : Introducing Maternal health record book app "Boshimo"
Phase 2 : Online consultation
Phase 3 : Childcare DX services



Phase 1 : Maternal health record book app "Boshimo"

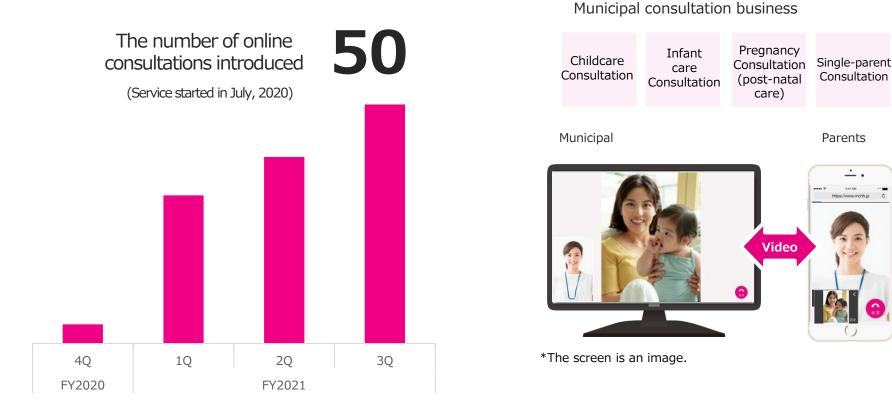
The number of local governments that introduced the service exceeded 400 in July.



* The calculation is based on the assumption that there exist 1,741 local governments in Japan, according to the website of the Japan Agency for Local Authority Information Systems.

Phase 2 : Online consultation

The number of local governments that introduced the service reached 50 contracts



* The calculation is based on the assumption that there exist 1,741 local governments in Japan, according to the website of the Japan Agency for Local Authority Information Systems.

Phase 3 Commencement of the service, starting with childhood immunization Started **Childcare DX services** ("Boshimo" platform) **(1)** Childhood immunization Phase **(2)** Visits to all households 3 with infants **③** Infant health check **Online consultation** Phase 2 Over 50 contracts As of July, 2021 "Boshimo" app Phase Over 400 contracts FY2021 As of July, 2021

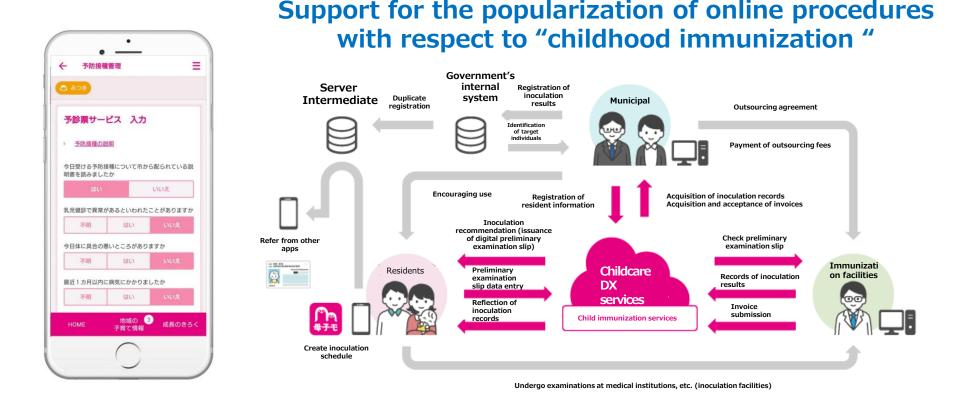
Phase 3 : Childcare DX services

MTI Ltd.



(Reference) Explanatory drawing of Childcare DX services

Realization of digital collaboration between administration offices, hospitals and local residents in response to a rise in demand for DX in administrative services amid the COVID-19 pandemic



Topics

Topics (1)

Business tie-up with Marubeni Corporation in the Femcation-related area



Joint development of comprehensive programs that support the improvement of healthcare issues faced by working women.





Femecation project through the Luna-Luna healthcare service for women.

CARADA medica



Luna-Luna Online Medical Care, an online medical care system for obstetrics and gynecology in collaboration with Luna-Luna, the CARADA medica menstruation management application.



Topics 2

Joint development of a 3D-based aviation weather application with ANA and JAXA. **Commencement of aviation operation according** to 3D-based aviation weather forecasts.

 ΔRVI



*3D image of cloud

*3D image of lightning hazard areas

*3D image of rain



This report contains forward-looking statements on business performance based on the judgments, assumptions, and beliefs of management using the information available at the time. Actual results may differ materially due to changes in domestic or overseas economic conditions or changes in internal or external business environments or aspects of uncertainty contained in the forecasts, latent risks or various other factors. In addition, risk and uncertainty factors include unpredictable elements that could arise from future events.

Appendix

Copyrights (c) 2021 MTI Ltd. All Right Reserved

Consolidated B/S

MTI Ltd.

	5					(Unit :	Mil yen)
	FY2020	FY2021-Q3	Change		FY2020	FY2021-Q3	Change
Current assets	19,743	21,218	+1,474	Current liabilities Accounts payable-trade	4,766 1,101	6,266 1,088	+1,499 (13)
Cash and deposit	13,354	15,336	+1,981	Current portion of long-term borrowings	451	451	(13)
Notes and accounts receivable-trade	4,840	4,361	(479)	Account payable-other	1,333	1,145	(187)
Other	1,585	1,556	(28)	Income taxes payable	701	2,057	+1,356
Allowance for doubtful accounts	(36)	(34)	+1	Allowance for coin usage	110	113	+3
Non-current assets	10,803	10,725	(78)	Other Non-current liabilities	1,067 4,270	1,522 4,025	+344 (244)
Property, plant and equipment	193	219	+25	Long-term borrowings	2,881	2,542	(338)
Intangible fixed assets Software	3,764 1,281	1,778	+106 +496	Retirement benefit liability Other	1,381 6	1,475 7	+94 +0
Goodwill	692	613	(78)	Total liabilities	9,036	10,292	
Customer-related assets Investments and other	1,755	1,439	(315)	Shareholders' equity	19,112	17,290	(1,822)
assets	6,845	6,636	(209)	Capital stock	5,138	5,184	+46
Investment securities	4,536	4,517	(19)	Capital surplus	6,551	6,647	+96
Leasehold and guarantee deposits	493	348	(145)	Retained earning	10,707	8,734	(1,972)
Deferred tax assets	1,766	1,684	(82)	Treasury shares	(3,283)	(3,283)	+7
				Accumulated other comprehensive income	54	315	+260
				Subscription rights to shares	345	217	(127)
				Non-controlling interests	1,998		
	20 5 47		. 1 200	Total net assets	21,510	21,652	+141
Total assets	30,547	31,944	+1,396	Total liabilities and net assets	30,547	31,944	+1,396

Trends in consolidated P/L

(Unit : Mil yen)

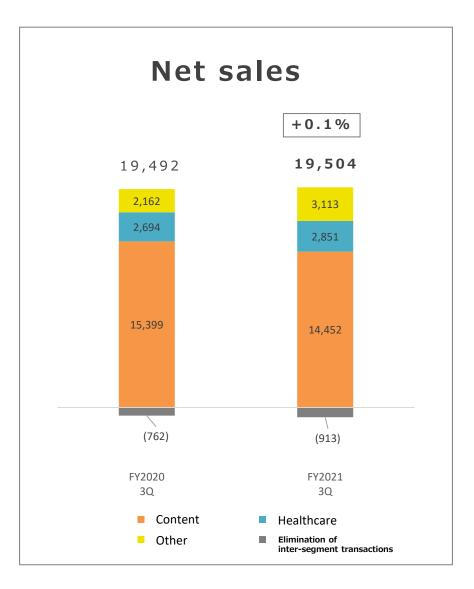
		FY2	2019			FY2	2020			FY2021	
	Q1	Q2	Q3	Q4	Q1	Q2	Q3	Q4	Q1	Q2	Q3
Net sales	6,862	7,070	6,495	6,684	6,118	6,855	6,519	6,589	6,304	6,742	6,457
Cost of sales	1,632	1,883	1,652	1,989	1,627	1,904	1,783	1,814	1,593	1,826	1,728
Gross profit	5,229	5,186	4,843	4,695	4,490	4,951	4,735	4,774	4,711	4,916	4,728
(Ratio)	76.2%	73.4%	74.6%	70.2%	73.4%	72.2%	72.6%	72.5%	74.7%	72.9%	73.2%
SG&A	4,400	4,380	4,213	4,001	3,904	4,090	4,164	4,284	4,157	4,237	4,164
Operating income	829	806	629	694	586	860	570	489	553	678	563
(ratio)	12.1%	11.4%	9.7%	10.4%	9.6%	12.6%	8.8%	7.4%	8.8%	10.1%	8.7%
Ordinary income	868	709	1,373	183	404	905	651	121	495	345	428
(Ratio)	12.7%	10.0%	21.1%	2.7%	6.6%	13.2%	10.0%	1.8%	7.9%	5.1%	6.6%
Profit attributable to owners of parent	543	317	1,285	(638)	231	1,014	534	(1,273)	220	(1,637)	322
(Ratio)	7.9%	4.5%	19.8%		3.8%	14.8%	8.2%		3.5%	-	5.0%

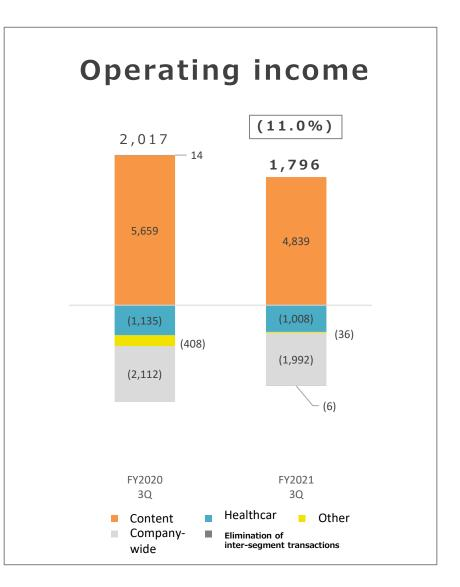
Trends in consolidated SG&A

(Unit : Mil yen)

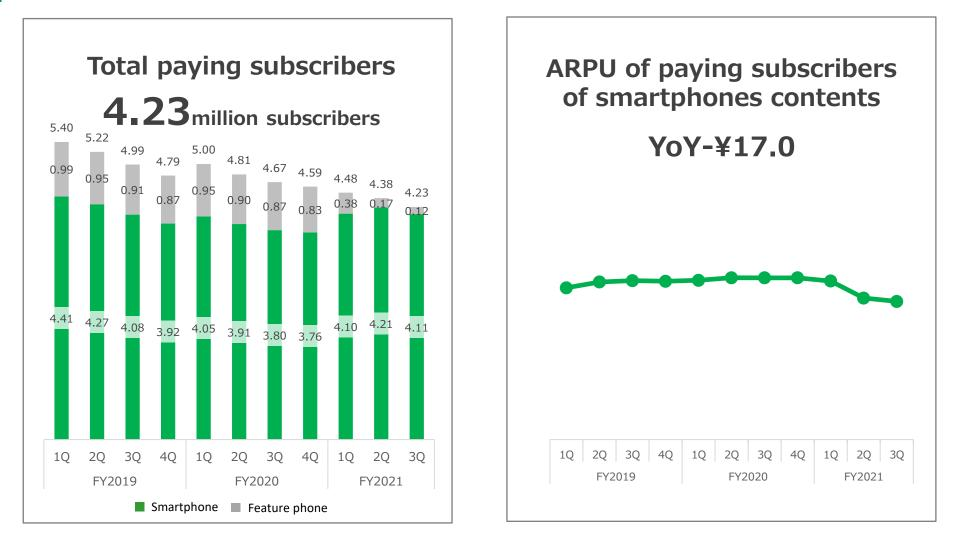
		FY2019				FY2020				FY2021		
	Q1	Q2	Q3	Q4	Q1	Q2	Q3	Q4	Q1	Q2	Q3	
SG&A	4,400	4,380	4,213	4,001	3,904	4,090	4,164	4,284	4,157	4,237	4,164	
Advertising expense	722	763	504	414	248	241	362	320	337	373	393	
Personnel expenses	1,550	1,516	1,584	1,496	1,537	1,548	1,618	1,691	1,743	1,700	1,808	
Commission fee	880	844	869	805	829	844	853	815	789	785	777	
Subcontract expenses	216	248	274	328	305	372	342	406	441	445	452	
Depreciation	343	332	326	323	307	450	425	437	272	312	261	
Other	687	673	654	632	675	632	562	613	573	620	472	

Performance by segment





The number of paying subscribers



* The number of paying subscribers are including healthcare business 'Luna-luna and 'Caradamedica' whose business model are monthly paid business above.

Earnings forecast for FY2021

(Unit : Mil yen)

	FY2	2020 (Actua	al)	FY2	021 (Forec	YoY		
	Full year	H1	H2	Full year (Forecast)	H1 (Actual)	H2 (Forecast)	Amount Full year	Ratio Full year
Net sales	26,082	12,946	13,135	26,000	13,046	12,953	(82)	(0.3%)
Cost of sales	7,130	3,531	3,598	6,900	3,419	3,480	(230)	(3.2%)
Gross profit	18,951	9,414	9,536	19,100	9,627	9,472	+148	+0.8%
SG&A	16,444	7,968	8,476	16,800	8,395	8,404	+355	+2.2%
Operating income	2,507	1,446	1,060	2,300	1,232	1,067	(207)	(8.3%)
(Ratio)	9.6%	11.2%	8.1%	8.8%	10.1%	8.2%		
Ordinary income	2,082	1,310	772	1,800	840	959	(282)	(13.6%)
(Ratio)	8.0%	10.1%	5.9%	8.8%	5.1%	7.4%		
Profit attributable to owners of parent	506	1,246	(739)	(800)	(1,416)	616	(1,306)	-
(Ratio)	1.9%	9.6%	(5.6%)	-	-	4.8%		

*For convenience, the middle points in the range of financial forecasts are shown for the fiscal year ending September 30, 2021.

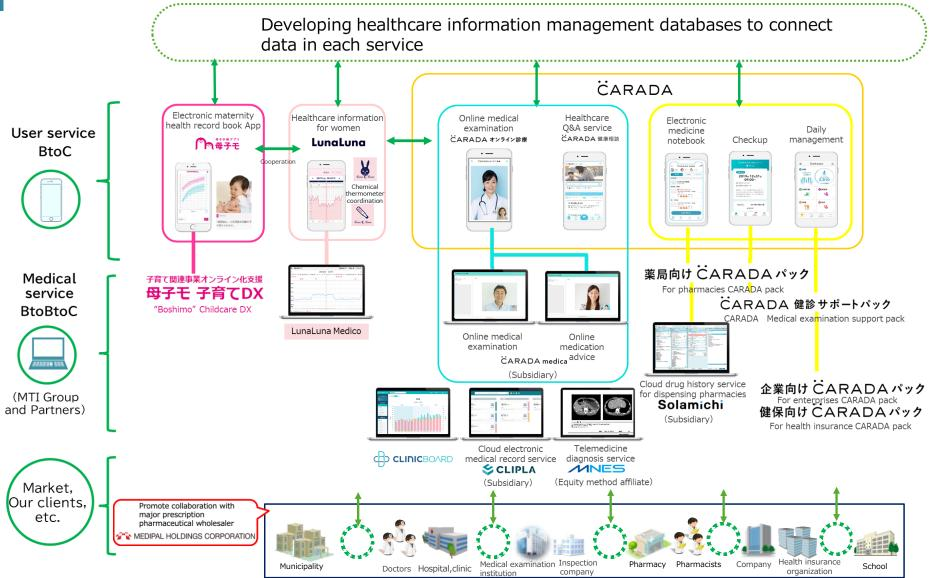
The list of main healthcare services



Figures are the actual as of end of June 2021.

Name of service	Service of function	Business model
御 母子モ ちょうり ひんしん ひんしん ひんしん ひんしん ひんしん ひんしん ひんしん ひんし	Maternal and Child Health Handbook service app. Vaccine scheduling function,parenting curve and information provided by local governments.	BtoBtoC.The app is provided at no additional charge for those of childbearing age including mothers. Collects monthly usage fees from contracted local governments nationwide. The service has been adopted by 398 of 1,741 local governments nationwide.
LunaLuna	Healthcare info service for women. Forecasting menstrual day & ovulation day.	BtoC.Over 17 million DL cumulative. Three hundred yen fee or higher for fertility mode and other modes.
'Luna luna medico'	LunaLuna linkage function for gynecologists. Daily health information for female patients is shown on hospital computers. The service is for fertility treatment.	BtoBtoC.The service is currently provided at no additional charge. The service has been adopted by 1,000 gynecologists(April). (Patients are LunaLuna users [free/additional charge])
LunaLuna online medical examination	Complete online service provided in a single system, from making reservations for gynecological examinations to delivery of drugs from pharmacies	BtoBtoC. The service charged from February 2021.
CARADA 健康相談	Q&A service for doctors and people engaged in medical services. Helps eliminate daily health concerns.	BtoC.¥400/month
(CARADA Health consultation) CARADA オンライン診療 (CARADA Online medical examination)	the system offers full features that are necessary for online medical examination, from reservations to delivery of drugs and prescriptions .	BtoBtoC.Contracts with clinics and pharmacies. The service charged from February 2021.
ĊARADA	Service for medical examination institutions. Results of health checkups, including previous records, are sent to relevant smartphones as a graphic. The service, which enhances users' convenience, contributes to increasing the rate of checkups at health examination institutions.	BtoBtoC. Collects monthly usage fees from health examination institutions.
CARADA 電子薬歴 Solamichi (CARADA Cloud drug history service)	Cloud drug administration record service for pharmacies The drug administration record navigation function is highly rated. Links with the CARADA medical history notebook app.	BtoB. Initial cost for introduction + monthly usage fee 633 orders have been received. Full-scale deliveries started in December 2019.

Healthcare business: Overview of Healthcare services

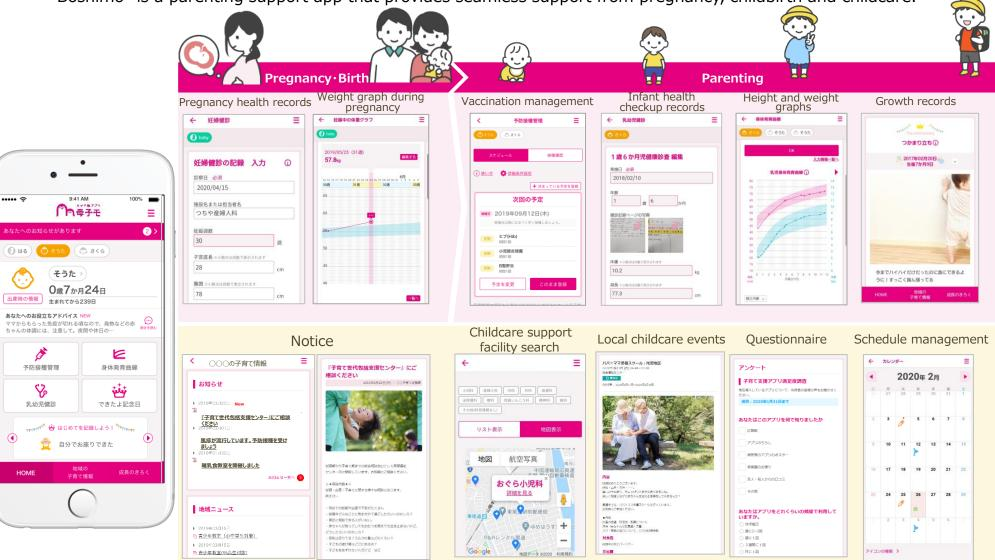


*Some images are under development and may differ from the actual ones.

*The services provided by the Group include some services that provide support for medical sites, but do not perform medical activities. Copyrights (c) 2021 MTI Ltd. All Right Reserved

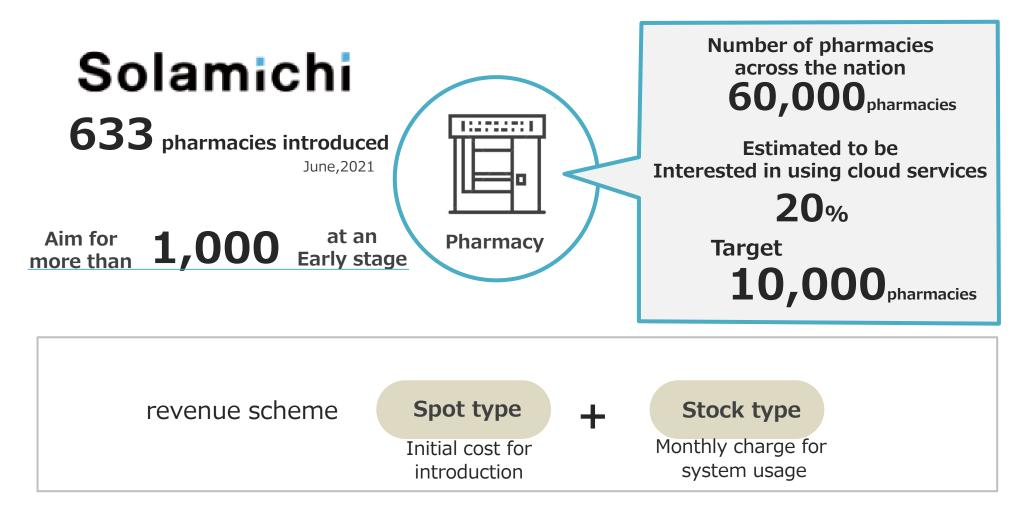
Maternal health record book app "Boshimo"

"Boshimo" is a parenting support app that provides seamless support from pregnancy, childbirth and childcare.



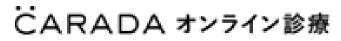
Cloud drug record service

Market development with cloud technologies



Online medical examination and online medication advice

Focus on increasing the utilization ratios of paid services



(CARADA Online medical examination)



 Collaboration with Medipal Holdings Corporation, a major prescription pharmaceutical wholesaler



This report contains forward-looking statements on business performance based on the judgments, assumptions, and beliefs of management using the information available at the time. Actual results may differ materially due to changes in domestic or overseas economic conditions or changes in internal or external business environments or aspects of uncertainty contained in the forecasts, latent risks or various other factors. In addition, risk and uncertainty factors include unpredictable elements that could arise from future events.